


THE BMW X6.





YOUR NEW SPEED DATING APP.

DOWNLOAD NOW THE BMW BROCHURES APP FROM YOUR APP STORE AND DISCOVER DRIVING PLEASURE!











18 Powertrain and suspension

20 Driver assistance 21 Safety


22 Connectivity and infotainment **23** Comfort and functionality

EQUIPMENT.





24 Models and Lines



36 Exterior colours

38 Interior colours



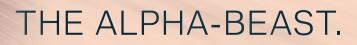


40 Wheels and tyres

41 Original BMW Accessories

42 Technical data

















POWERTRAIN AND SUSPENSION.

Standard equipment Optional equipment



ENGINE HIGHLIGHTS OF THE NEW BMW X6.

M50i BMW TwinPower Turbo 8-cylinder petrol engine with 390 kW (530 hp) and 750 Nm torque Acceleration 0–100 km/h: 4.3 s Top speed¹: 250 km/h Combined fuel consumption²: 10.4–10.6 l/100 km Combined CO₂ emissions²: 237–242 g/km

M50d BMW TwinPower Turbo 6-cylinder diesel engine with 294 kW (400 hp) and 760 Nm torque Acceleration 0–100 km/h: 5.2 s Top speed¹: 250 km/h Combined fuel consumption²: 6.9–7.2 l/100 km Combined CO₂ emissions²: 180–189 g/km

For maximum traction, driving dynamics and safety, the BMW xDrive all-wheel drive system provides variable drive power distribution to the front and rear axles.

□ The **Adaptive M suspension**^{3, *} with variable damper control allows the driver to choose between comfortable or sporty suspension settings.

□ The Adaptive M suspension Professional* combines various technologies for optimum driving stability and dynamics.

□ The **M sport differential**^{3, *} optimises traction and driving stability when driving dynamically or on different road surfaces.

DRIVING EXPERIENCE CONTROL

The Driving Experience Control features various different modes, so the driver can choose between a comfortable, particularly efficient or superbly athletic drive.

XOFFROAD PACKAGE

□ The new BMW X6 features an xOffroad package* that allows you to travel safely and quickly on the road as well as on less solid surfaces at all times. Four selectable off-road modes adapt the all-wheel drive xDrive even more precisely to the current driving surface – for even better traction on sand, rocks, gravel or snow.

INTEGRAL ACTIVE STEERING

□ Integral Active Steering boosts manoeuvrability and agility at lower speeds while improving stability at higher speeds

ADAPTIVE 2-AXLE AIR SUSPENSION

□ The Adaptive 2-axle air suspension* makes driving particularly comfortable with high driving dynamics and makes it easier to get in and out and load the vehicle. The air suspension automatically keeps the vehicle at a constant height regardless of the load. It can also be raised or lowered manually at the touch of a button.

STEPTRONIC SPORT TRANSMISSION

The 8-speed Steptronic Sport transmission with Launch Control offers sporty gear changes, both automatically and manually via the selector lever or gearshift paddles – for comfortable cruising or dynamic driving. In SPORT mode and with the gear lever in the left-hand S/M position, the gear shifts are configured for maximum performance.

MILD HYBRID TECHNOLOGY

☐ Mild hybrid technology is used to recover braking energy and supports the combustion engine during acceleration with electric power. This reduces fuel consumption and emissions while giving vou a dynamic advantage. The mild hybrid technology also makes the Automatic Start/Stop function much faster and much more comfortable.



 1 Electronically limited. 2 The data for fuel consumption are determined in accordance with the measurements processes as defined by European Regulation (EU) 2007/715 in the applicable version. Data refer to a vehicle with base-level equipment in Germany, and the ranges account for differences according to the selected wheel and tyre size and the optional equipment and may change during the configuration process. Figures

have been determined on the basis of the new WLTP test cycle and have been converted back into NEDC figures for comparability. [For these vehicles, values other than those specified here may apply for the assessment of taxes and other vehicle-related charges that are (also) based on CO₂ emissions]. ³ Available as standard for M50i and M50d.

* The availability of some equipment features and functions depends on engine variants or additional options. The market and production availability may vary. You can find detailed information about terms, standard and optional equipment at **www.bmw.com** or from your BMW Partner.

DRIVER ASSISTANCE.

BMW Personal CoPilot

By your side, when you decide.

□ Driving Assistant Professional^{1, *} offers optimum comfort and maximum safety during lots of critical or monotonous driving situations with Steering and lane control assistant incl. support in narrow places, Emergency Stop Assistant, local hazard warning, Lane Keeping Assistant with active side collision protection and other safety functions.

□ The **Steering and lane control assistant incl. support in narrow places*** can be activated to support you in monotonous traffic situations. At speeds of up to 210 km/h on all road surfaces with Active cruise control, the system conveniently supports steering and keeps the vehicle in the centre of its lane.

□ The **Crossing traffic warning front*** warns you of crossing traffic when entering intersecting crossing traffic in unwieldy places. The system works up to a speed of 7 km/h and can be activated and deactivated via the "Park" setting menu.

□ **Parking Assistant Plus** makes parking and manoeuvring the vehicle easier. It features among others the Surround View system including Top View, Panorama View, Remote View 3D, as well as a lateral parking aid, the emergency braking function Active Park Distance Control, Parking Assistant with longitudinal and lateral guidance and Reversing Assistant.

□ The **Reversing Assistant*** stores the last 50 m of the driven path in forward travel up to 35 km/h, so that it can be retracted if required. You are relieved of the steering work and can concentrate on monitoring the vehicle environment.

□ The **BMW Drive Recorder*** allows you to record a video from the vehicle environment and play the video on the central Control Display or via USB export also on your device. Important vehicle information such as speed and GPS position are stored synchronously with the video. The BMW Drive Recorder has two sub-functions, the Event Recorder and the Crash Recorder.



* The availability of some equipment features and functions depends on engine variants or additional options. The market and production availability may vary. You can find detailed information about terms, standard and optional equipment at www.bmw.com or at your BMW Partner.


SAFETY.

Standard equipment Optional equipment






□ The **Crossing traffic warning rear*** warns you of crossing traffic when pulling out of perpendicular parking spaces.



BMW Laserlight in a unique X design reaches a maximum illumination range of up to 500 m in laser high-beam mode.



□ Active Guard* includes the front collision warning with braking function and Lane Departure Warning.



□ Active Protection takes precautions in critical situations and brakes the vehicle to a standstill after an accident.

COMFORT AND FUNCTIONALITY.

BMW ConnectedDrive So connected, you're free.



CONNECTED MUSIC

Listen to your favourite music wherever you are. Classical on the motorway, jazz during rush hour and pop when you're cruising. With Connected Music¹, you can directly stream as many as 30 million songs without any limits, courtesy of BMW's music partners Spotify, Deezer and Napster, using the SIM card installed in your vehicle.

REMOTE SOFTWARE UPGRADE

■ Do you want your BMW to be up to date with the latest software? With Remote Software Upgrade, your BMW will always be like new. Upgrades are installed over-the-air, just as they are for your smartphone. In this way, other functions in your vehicle can also be activated.

BMW INTELLIGENT PERSONAL ASSISTANT

"Hey, BMW. Who are you?" Wouldn't it be incredible if your BMW also came with a personal assistant? Communicate with your vehicle using the BMW Intelligent Personal Assistant*. It knows you, gets better every day and helps out whatever the situation. You can assign your own personal activation word. It can explain everything about your car and helps you to get to know your BMW even better.

PARKING PLACE ASSIST

☐ Trying to find a parking space close to your destination? This is an easy task with the Parking Space Assistant*. It suggests vacant spaces in large parking facilities or on the street and, based on your selection, finds the best route for you with the highest likelihood of an available space. You can also pay for parking cash-free using ParkNow.

DIGITAL KEY

□ Why put your key in the ignition if you have your Android smartphone with you? The Digital Key^{2,} * or Key Card allows you to lock and unlock your BMW and even start the engine without needing a physical key. It can be downloaded to your Android smartphone using the BMW Connected app and shared with family and friends.

INTELLIGENT FUNCTIONS

□ Intelligent functions* include Connected Command, Automate My Habits, Predictive Preconditioning and Weather Guard. Automate My Habits memorises your preferred settings and can activate them automatically. Using Connected Command, passengers can access the entertainment and navigation systems using the BMW Connected app. They can also control key features of the air conditioning system.

COMFORT AND FUNCTIONALITY.

Standard equipment D Optional equipment

□ The **luggage-compartment package** includes not only flexible fastening nets and the slide and anti-slip rails in the luggage compartment, but also the flex net, which can be attached to various eyelets and can also be used as a shopping bag.

□ The **Ambient Air Package** comprises a fragrance dispersal function and an air ionisation function. There are several fragrances to choose from, all specially composed for the vehicle. Two of them can be used in parallel and selected alternately.

□ When open, the **Panorama glass roof** provides a great deal of fresh air. Closed, it creates a bright, light-flooded atmosphere in the interior. It opens and closes completely automatically at the push of a button or with the vehicle key, and is equipped with slide and lift functions, roller sunblind and wind deflector.

□ The **acoustic glazing*** on the front side windows complements the acoustic glazing on the front windscreen and significantly reduces the level of noise for everyone inside the vehicle. It minimises noise created by the outside surroundings and flow of air, as well as by the engine, tyres and windscreen wipers. Music listeners and hands-free device users in particular will appreciate the difference this makes.

□ The **Massage function*** for driver and passenger improves the physical wellbeing by stimulating or relaxing certain muscle groups. There are several massage programmes dedicated to different parts of the body.



¹ Depending on availability, the partner Spotify will come into the vehicle via Remote Software Upgrade.

² Prerequisite is a BMW ConnectedDrive account and a compatible smartphone with Android operating system, NFC technology and integrated secure element. Only compatible with selected Android smartphones with Android 8.0 or higher. For customers with non-compatible smartphones, a high-quality key card is provided.

Some ConnectedDrive Services may differ between countries. Please consult your local BMW partner for more information. * The availability of some equipment features and functions depends on engine variants or additional options. The market and production availability may vary. You can find detailed information about terms, standard and optional equipment at www.bmw.com or from your BMW Partner. Discover even more with the new BMW Brochures app. Available now, for your smartphone and tablet.

Equipment 24125












■ The black Sport leather steering wheel with three spokes features a Chrome decorative trim. A thick rim and contoured thumb rests provide an exceptionally pleasant, high-grip feel. The airbag cover is also finished in leather.



■ Dynamic and comfortable: the standard and individually adjustable Sport seats for the driver and front passenger feature numerous electric adjustment options, including backrest width and seat angle. Together with adjustable thigh support, the taller seat and backrest bolsters provide excellent ergonomics and more lateral support during fast cornering.



The black Sport leather steering wheel with a thick rim and contoured thumb rests has an exceptionally pleasant, highgrip feel.



☐ The comfort seats for driver and front passenger can be adjusted electrically in a variety of ways and provide a perfect seating position for a relaxed arrival.





□ 21" light alloy wheels Y-spoke style 744 Bicolour Orbit Grey with mixed tyres and runflat tyres*, gloss-lathed, front 9.5J x 21 with 275/40 R21 tyres, rear 10.5J x 21 with 315/35 R21

tvres.

xLine interior equipment:

tyres.

Vehicle key with Chrome detailing

- Selected base model equipment features:
- 19" light alloy wheels V-spoke style 734
- Leather 'Vernasca' design-perforated
- Interior trim finishers Aluminium 'Mesheffect' dark
- BMW Live Cockpit Professional with 12.3" instrument cluster and 12.3" Control Display
- Ambient lighting
- Adaptive LED headlights
- Steptronic Sport transmission
- Sport seats for driver and front passenger incl. electrical seat adjustment
- with memory
- Sport leather steering wheel
- 2.5-zone automatic air conditioning
- Instrument panel in Sensatec



■ 19" light alloy wheels V-spoke style 734, Reflex Silver with run-flat tyres, wheel size 9J x 19 with 265/50 R19 tyres.

xLine exterior equipment:

- BMW kidney grille with exclusively designed vertical slats with front sides and grille frame in Aluminium satinated look
- 20" light alloy wheels V-spoke style 738 Bicolour; other wheels available
 BMW Individual Exterior Line in Aluminium satinated,
- alternatively BMW Individual high-gloss Shadow Line
- Specific air intakes in Aluminium satinated look
- Side skirts trim with trim strip in Aluminium satinated
- Rear apron with design elements in Aluminium satinated look
- Roof rails in Aluminium satinated, alternatively BMW Individual roof rails high-gloss Shadow Line

M SPORT PACKAGE.

powered by Discover even more with the new BMW Brochures app. Available now, for your smartphone and tablet.

Standard equipment D Optional equipment

JC 2024

Equipment 26127





■ The M Leather steering wheel including multifunction buttons, an M badge and an integrated driver-side airbag is featured in three-spoke design. With a steering wheel rim in leather 'Walknappa' Black with black stitching and contoured thumb rests, it provides a direct, athletic steering experience.



☐ The M Multifunctional seats* for the driver and front passenger in exclusive design and with M logo on the headrest reflect the vehicle's athletic look. Lower seat bases and high side bolsters emphasize the shell-seat look and guarantee flawless lateral support. Accompanied by a comprehensive range of adjustment possibilities, maximum comfort is achieved.

M Sport package exterior equipment:

- M Aerodynamics package with front apron, side skirts and wheel arch trims in body colour
- 20" M light alloy wheels Star-spoke style 740 M in Bicolour with mixed tyres and run-flat properties; other wheels available
- Adaptive M suspension; other suspensions available
- Steptronic Sport transmission
- BMW Individual high-gloss Shadow Line, alternatively BMW Individual Exterior Line Aluminium satinised
- M designation on the sides
- M Sport brake with blue painted brake callipers with M designation
- Rear apron with diffuser insert
- M Sport package specific rear spoiler
- M Sport exhaust system
- Tailpipe trim strip in M Sport package specific geometry
- Exclusive paintwork in Carbon Black metallic; other paintworks available

M Sport package interior equipment:

- M door sill finishers, illuminated, M driver footrest and M specific pedals
 Sport seats for the driver and front passenger in leather Vernasca black
- with M signature; other upholsteries available
- M Leather steering wheel
- BMW Individual headliner Anthracite
- Interior trim finishers in Aluminium ,Mesheffect⁴ dark, alternatively M Sport package specific interior trim finishers in Aluminium Tetragon; other trims available
- Instrument cluster with M specific display in SPORT and SPORT+ mode
- M Sport package specific vehicle key
- M specific floor mats in velour*



■ 20" M light alloy wheels Star-spoke style 740 M Bicolour Orbit Grey with mixed tyres and runflat tyres, gloss-lathed, front 9J x 20 with 275/45 R20 tyres, rear 10.5J x 20 with 305/40 R20 tyres.



□ 22" M light alloy wheels Double-spoke style 742 M Bicolour Jet Black with mixed tyres, gloss-lathed, front 9.5J x 22 with 275/35 R22 tyres, rear 10.5J x 22 with 315/30 R22 tyres.

*The availability of some equipment features and functions depends on engine variants or additional options. The market and production availability may vary. You can find detailed information about terms, standard and optional equipment at **www.bmw.com** or from your BMW Partner.

THE BMW X6 M50i.

Even more – of everything: The new BMW X6 M50i further intensifies the already unmistakable character of the BMW X6 in every respect. Equipped with the most powerful engine of the BMW X6 series – and the unmistakable sound from the M Sport exhaust system – it dominates the road from the very first metre. Thanks to a specifically tuned Adaptive M suspension, precise steering and an M Sport differential that improves traction, it easily makes competitors disappear in the rear-view mirror. Such a strong personality naturally also enjoys an unforgettable appearance: Specific features such as kidney grille slats, exterior mirror caps, model lettering and tailpipe trims in the M signature colour Cerium Grey set the standard for absolute athleticism. At the same time, design details such as model designations on the illuminated door sill finishers, in the instrument cluster, on the centre console, on the engine cover and at the rear leave no doubt about the absolute high-performance ambitions of the new BMW X6 M50i.

Standard equipment Optional equipment

Equipment 28129





An unmistakable sight from the front: A special highlight is the lighting of the typical BMW double kidney grille. With kidney grille slats and a kidney grille frame in the M signature colour Cerium Grey, the front of the new BMW X6 M50i is both elegant and consistently sporty.



All door sill finishers are not only illuminated, but also bear the "M50i" model designation.



■ The trapezoidal tailpipes are painted in the M signature colour Cerium Grey and already visually arouse the desire for the rich sound of the M Sport exhaust system.



■ The BMW TwinPower Turbo 8-cylinder petrol engine combines two turbochargers with Valvetronic fully variable valve control and the direct petrol injection High-Precision Injection. Its peak output is 390 kW (530 hp) with a maximum torque of 750 Nm. The two turbochargers are compactly positioned between the cylinder banks.

The availability of some equipment features and functions depends on engine variants or additional options. The market and production availability may vary. You can find detailed information about terms, standard and optional equipment at **www.bmw.com** or from your BMW Partner.

BMW INDIVIDUAL. THE EXPRESSION OF PERSONALITY.



Fine, aristocratic, timeless: The BMW Individual full leather trim Merino Black is a sign of a personality that appreciates something special.



The interior trim finishers in BMW Individual fine-wood trim Fineline black with aluminium inserts are characterised by their extremely high-quality appearance. Each grain is adapted specifically for each vehicle, emphasising the high craftsmanship ambitions of BMW Individual.

If someone decides, then you: BMW Individual offers you all the options to customise the BMW X6 according to your wishes, with the degree of customisation entirely up to you. Add your personal driving experience to the typical BMW driving pleasure. Choose what suits you the most from particularly high-quality equipment options: Exclusive BMW Individual paint finishes that show style and confidence. Soft, voluminous leather trims and interior trim finishers made of fine woods, which turn the interior into your personal comfort zone. Or go your very own way, only following your ideas – BMW Individual ensures that they become an automotive reality.

The paint finish in BMW Individual Ametrine metallic makes an unmistakable self-confident statement. It contains the effect pigment Xirallic, which, depending on the intensity of the light, creates a fascinating glitter in countless shades of the gemstone that gives it its name.

ADDITIONAL EQUIPMENT.

Discover even more with the new BMW Brochures app. Available now, for your smartphone and tablet.



□ The BMW kidney grille 'lconic Glow' sets impressive visual highlights. With its innovative LED fibre technology, it enables sensational white light scenarios – for example while driving or when opening and closing your vehicle.



■ The rear lights are made up of individual high-performance LED lighting elements. They have the characteristic, striking BMW L-shape, meaning that the vehicle is clearly recognisable as a BMW even in the dark.



Standard equipment Optional equipment

BMW Individual high-gloss Shadow Line with extended contents includes the BMW kidney grille as well as the tailpipe trims in black high-gloss.



□ The M Carbon* rear spoiler emphasises the vehicle's powerful, sporty design and noticeably reduces unwanted aerodynamic uplift on the rear axle.



□ The M Carbon* mirror caps emphasise the powerful, sporty design of the vehicle.



□ In laser high-beam mode, BMW Laserlight in a unique X design illuminates a range of up to 500 m, nearly twice as far as that of conventional headlights. Better visibility in the dark significantly increases safety. The blue X signature and the "BMW Laser" lettering underline the vehicle's technological standards.



□ In warm weather, the Active seat ventilation, front* provides a cool and pleasant seat temperature, resulting in a more comfortable driving experience. Air vents in the seat surfaces and backrests suck air. The intensity of the airflow can be adjusted. The perforated surfaces are made of leather 'Vernasca'.



□ The BMW Individual Exterior Line Aluminium satinated sets luxurious accents with the side window graphics. The B- and C-pillar finishers, the exterior mirror frames, foot and base, along with the vertical window guide rails, come in black high-gloss, creating a stylish contrast to these elements.



BMW Individual high-gloss Shadow Line¹ includes numerous equipment details in Black high-gloss: the side window frame trim strips, window recess finishers, B- and C-pillars, window guides and mirror bases.



The Welcome Light Carpet function projects an ambient light graphic in front of the vehicle doors and creates a surrounding welcome ambience right at the entrance. The light carpet also makes getting out in the dark even more comfortable and safe.



☐ The 'CraftedClarity' glass application comprises hand-made glass elements that visually and tactilely enhance the interior. The details of the gear selector, volume control, iDrive Controller and Start/Stop button are made of fine crystal.

* The availability of some equipment features and functions depends on engine variants or additional options. The market and production availability may vary. You can find detailed information about terms, standard and optional equipment at **www.bmw.com** or from your BMW Partner.

ADDITIONAL EQUIPMENT.

Discover even more with the new BMW Brochures app. Available now, for your smartphone and tablet.

Standard equipment Doptional equipment



□ Concierge Service, Remote Services, Real Time Traffic Information, Preparation for Apple CarPlay[®], Connected Music or In-Car Experiences? Why order individual options when you can have everything together? With the Connected Package Professional*, you can enjoy these services from BMW ConnectedDrive as well as BMW Music to test free of charge.



☐ The Bowers & Wilkins Diamond surround sound system* with two diamond tweeters features outstanding studio-quality sound for every seat in the vehicle. 20 carefully positioned speakers with a total output of 1,500 watts provide a mesmerising sound experience. Individual speakers are highlighted with specific illumination, visually emphasising the system's outstanding sound quality.



■ The M Multifunctional seats* for the driver and front passenger in exclusive design and with M logo on the headrest reflect the vehicle's athletic look. Lower seat bases and high side bolsters emphasize the shell-seat look and guarantee flawless lateral support. Accompanied by a comprehensive range of adjustment possibilities, maximum comfort is achieved.



□ The comfort seats for driver and front passenger include active headrests and can be electrically adjusted in various ways. The top part of the backrest, the backrest width, thigh support and headrest height can be individually adjusted. The equipment package also includes the lumbar support and memory function for the driver and front passenger.



■ The BMW Live Cockpit Professional with navigation function¹ includes two high-quality displays consisting of a high-resolution 12.3" Control Display that can be operated by touch and a fully digital 12.3" instrument display.



□ The full-colour BMW Head-Up Display² projects all information relevant to the journey directly into your field of vision, allowing you to fully concentrate on driving. Information such as the current speed, navigation directions, Speed Limit Info including no-overtaking indicator, along with telephone and entertainment lists are displayed.



Driving Assistant Professional^{3, *} offers optimum comfort and maximum safety during critical or monotonous traffic situations. It includes: Steering and Lane Control Assistant incl. support in narrow places, Lane Change and Emergency Stop Assistant, local hazard alert and Lane keeping assistant with active side collision protection as well as other safety functions.



☐ The BMW Drive Recorder* allows you to record a video from the vehicle environment and play the video on the central Control Display or via USB export also on your CE device. Important vehicle information such as speed and GPS position are stored synchronously with the video. The Drive Recorder has two sub-functions, the Event Recorder and the Crash Recorder.



□ The temperature-controlled cupholders in the centre console can individually cool or keep stored beverages warm. The temperature control is activated via buttons on the left and right. The ambient lighting also indicates the function (blue for cooling or red for heating).



□ Rear-seat entertainment Professional includes two separate high-resolution 10.2" colour screens with touch function that can be tilted and a Bluray drive. In this way, it becomes possible to use navigation and internet functions while driving (if a mobile phone contract exists). Additionally, a USB port and connections for MP3 players, game consoles and headphones (even wireless) are included.



□ The Panorama glass roof Sky Lounge creates a generous sense of space during the day, while at night it lends an atmospheric mood with a light design consisting of more than 15,000 light elements. The light design can be switched between six Ambient light colours.



The standard Ambient light, including Ambient contour lighting in the front and rear doors, creates a relaxed, cosy lighting atmosphere in the interior. The Welcome Light Carpet illuminates the area in front of the vehicle doors when entering and exiting. Six dimmable light designs in White, Blue, Orange, Bronze, Lilac and Green are available.

¹ As part of BMW ConnectedDrive, in selected European countries the system automatically updates domestic maps up to four times per year, for a period of three years.
² The information in the BMW Head-Up Display is not fully visible when viewed through polarised sunglasses. Content shown will depend on the equipment options chosen. Further optional equipment is required to display specific items. ³Function may be limited in darkness, fog or bright glare.

Some ConnectedDrive Services may differ between countries. Please consult your local BMW partner for more information. * The availability of some equipment features and functions depends on engine variants or additional options. The market and production availability may vary. You can find detailed information about terms, standard and optional equipment at www.bmw.com or from your BMW Partner.

EXTERIOR COLOURS.

Discover even more with the new BMW Brochures app. Available now, for your smartphone and tablet.

Standard equipment D Optional equipment

Equipment 36 | 37





□ Non-metallic 300 Alpine White¹

Non-metallic 668 Black²







BMW Individual C3Z Tanzanite Blue metallic³









☐ Metallic C3W Riverside Blue

☐ Metallic M416 Carbon Black

The availability of some equipment features and functions depends on engine variants or additional options. The market and production availability may vary. You can find detailed information about duration, standard and optional equipment at www.bmw.com or from your BMW Partner.



□ Metallic A96 Mineral White³

Metallic C3D Manhattan³



Metallic C06 Flamenco Red brilliant effect³



[Colour samples] These colour samples are intended as an initial guide to the colours and materials available for your BMW. However, experience has shown that printed versions of paint, upholstery and interior trim colours cannot in all cases faithfully reproduce the

¹ Available as standard for M Sport package, M50i and M50d.
 ² Not available for M50i and M50d.
 ³ Also optionally available for the M Sport package.

INTERIOR COLOURS.

Standard equipment D Optional equipment

Discover even more with the new BMW Brochures app. Available now, for your smartphone and tablet.

LEATHER	Available with		BMW INDIVIDUAL LEATHER	Available with	
	 Base xLine M Sport package 	Leather 'Vernasca' MCEW design- perforated Ivory White, interior colour Black		☐ Base ☐ xLine ☐ M Sport package	BMW Individual full leather trim 'Merino' ZBEW Ivory White*
	■ Base ■ xLine ■ M Sport package	Leather 'Vernasca' MCRI design- perforated Cognac, interior colour Black		☐ Base ☐ xLine ☐ M Sport package	BMW Individual extended leather trim 'Merino' VAEW Ivory White, interior colour Black
	☐ Base ☐ xLine ■ M Sport package	Leather 'Vernasca' MCFY design- perforated Canberra Beige, interior colour Black		□ Base □ xLine □ M Sport package	BMW Individual extended leather trim 'Merino' VAHF Coffee, interior colour Black*
	■ Base ■ xLine ■ M Sport package	Leather 'Vernasca' MCHF design- perforated Coffee, interior colour Black		☐ Base ☐ xLine ☐ M Sport package	BMW Individual full leather trim 'Merino' ZBTQ Tartufo
	 Base xLine M Sport package 	Leather 'Vernasca' MCG7 design- perforated Tacora Red, interior colour Black		☐ Base ☐ xLine ☐ M Sport package	BMW Individual extended leather trim 'Merino' VATQ Tartufo, interior colour Black
	■ Base ■ xLine ■ M Sport package	Leather 'Vernasca' MCSW design- perforated Black, interior colour Black		☐ Base ☐ xLine ☐ M Sport package	BMW Individual full leather trim 'Merino' ZBSW Black, interior colour black
	M Sport package	Leather 'Vernasca' MAH9 Black, contrast stitching Brown incl. M signature, interior colour Black		☐ Base ☐ xLine ☐ M Sport package	BMW Individual extended leather trim 'Merino' VASW Black, interior colour Black*

					ptional equipment
INTERIOR TRIM FINISHERS	Available with		BMW INDIVIDUAL INTERIOR TRIM FINISHERS	Available with	
	M Sport package	Interior trim finishers Aluminium Tetragon ¹		☐ Base ☐ xLine ☐ M Sport package	BMW Individual interior trim finishers piano finish Black
	 Base XLine M Sport package 	Interior trim finishers Aluminium 'Mesheffect' dark		□ Base □ xLine □ M Sport package	BMW Individual fi- ne-wood trim 'Fineline' Black with Aluminium inserts
	☐ M Sport package	Interior trim finishers 'Carbon Fibre' with highlight trim finisher Pearl Chrome	BMW INDIVIDUAL HEADLINER	Available with	
	□ Base □ xLine □ M Sport package	Fine-wood trim 'Fine- line Stripe' brown high-gloss		□ Base □ xLine □ M Sport package	BMW Individual head- liner 775 Anthracite ¹
SSR	□ Base □ xLine □ M Sport package	Fine-wood trim Ash Grain brown-metallic high-gloss		□ Base □ xLine □ M Sport package	BMW Individual head- liner 776 Alcantara An- thracite
				□ Base □ xLine □ M Sport package	BMW Individual head- liner XD5 Alcantara* Ivory White

Please note that even normal long- or short-term use can lead to unrecoverable upholstery damage. This can be caused in particular by non-colourfast clothing.

Please note that the interior colour depends on the selected upholstery colour.

¹ Available as standard for M50i and M50d.

* The availability of some equipment features and functions depends on engine variants or additional options. The market and production availability may vary. You can find detailed information about terms, standard and optional equipment at **www.bmw.com** or from your BMW Partner.

WHEELS AND TYRES.

ORIGINAL BMW ACCESSORIES.

Standard equipment O Accessories

Discover even more with the new BMW Brochures app. Available now, for your smartphone and tablet.



19" light alloy wheels V-spoke style 734 in Reflex Silver*, wheel size 9J x 19 with 265/50 R19 tyres



20" light alloy wheels Star-spoke style 736 Ferric Grey with mixed tyres and runflat tyres*, front 9J x 20 with 275/45 R20 tyres, rear 10.5J x 20 with 305/40 R20 tyres. res

20" light alloy wheels V-spoke style 738 Bicolour Ferric Grey with mixed tyres and runflat properties*, gloss-lathed, front 9J x 20 with 275/45 R20 tyres, rear 10.5J x 20 with 305/40 R20 ty-



20" M light allov wheels Star-spoke style 740 M Bicolour Orbit Grey with mixed tyres and runflat tyres*, gloss-lathed, front 9J x 20 with 275/45 R20 tyres, rear 10.5J x 20 with 305/40 R20 tyres.2



O This contemporary roof box in Black with titanium silver side trims has a 520-litre capacity and fits all BMW roof rack systems. It can be opened from both sides and features triple central locking on each side which makes it easy to load and provides anti-theft locking.



 \Box 21" M light alloy wheels Y-spoke style 741 M Bicolour Orbit Grey with mixed tyres, gloss-lathed, front 9.5J x 21 with 275/40 R21 tyres, rear 10.5J x 21 with 315/35 R21 tyres.^{2,3}



 \Box 21" light alloy wheels Y-spoke □ 21" light alloy wheels Y-spoke style 744 Bicolour Orbit Grey style 744 Orbit Grey with mixed with mixed tyres and runflat tyres and runflat tyres*, front tyres*, gloss-lathed, front 9.5J x 21 with 275/40 R21 tyres, 9.5J x 21 with 275/40 R21 tyres, rear 10.5J x 21 with 315/35 R21 rear 10.5J x 21 with 315/35 R21 tvres.



22" M light alloy wheels Double-spoke style 742 M Bicolour Jet Black with mixed tyres, gloss-lathed, front 9.5J x 22 with 275/35 R22 tyres, rear 10.5J x 22 with 315/30 R22 tyres.2



O The BMW Advanced Car Eye 2.0 is a highly sensitive full-HD camera that watches over events in front of and behind the car, even when it is parked. In the event of disturbances and extraordinary movement outside the vehicle, the camera automatically records the situation in order to document possible accidents or (attempted) break-ins.





O Secure hold for tablets with BMW safety case. The adjustable holder is mounted into position into the basic carrier or into the optional Travel & Comfort System.

O The floating hub cap consists of the BMW logo that no longer turns with the wheel but instead remains level.



22" M light alloy wheels Double-spoke style 742 M Jet Black with mixed tyres, front 9.5J x 22 with 275/35 R22 tyres, rear 10.5J x 22 with 315/30 R22 tyres.²



tyres.4

□ 22" M light alloy wheels V-spoke style 747 M Cerium Grey matt with mixed tyres, gloss-lathed, front 9.5J x 22 with 275/35 R22 tyres, rear 10.5J x 22 with 315/30 R22 tyres.5



22" BMW Individual light alloy wheels V-spoke style 746 I Orbit Grey with mixed tyres, gloss-lathed, front 9.5J x 22 with 275/35 R22 tyres, rear 10.5J x 22 with 315/30 R22 tyres.



O The high-quality 22" M Performance light alloy wheels Star-spoke style 749 M are weight-optimised with flow forming and designed in Jet Black matt with the M Performance lettering and the colour M logo. TPMS summer complete wheel set, wheel size 9.5J x 22 with tyre size 275/35 R22 104Y XL at the front and 10.5J x 22 with 315/30 R22 107Y XL at the rear.





O Anti-slip, water-resistant mat for protecting the luggage compartment from dirt and moisture. In black with stainless steel inlav matching the interior.

O Precisely fitting protection against moisture and dirt in the front footwell. Featuring a black design with a stainless steel inlay, they perfectly complement the interior.

Only available in conjunction with xLine. ² Only available in conjunction with M Sport package.
 ³ Available as standard for M50i and M50d. ⁴ Only available in conjunction with base and xLine ⁵ Exclusively available for M50i and M50d.

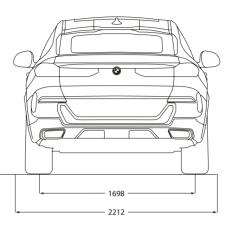
* The availability of some equipment features and functions depends on engine variants or additional options. The market and production availability may vary. You can find detailed information about terms, standard and optional equipment at **www.bmw.com** or from your BMW Partner.

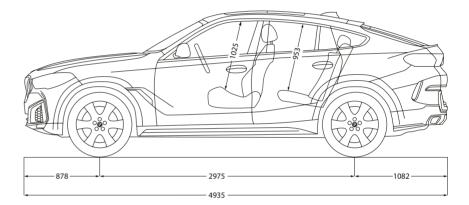
Discover the wide range of innovative solutions available for the exterior and interior, communication and information, and for transportation and the luggage compartment. Your BMW Partner is on hand to advise you on the whole range of Original BMW Accessories and the BMW M Performance Parts product portfolio. For further information, please visit **www.bmw.com**

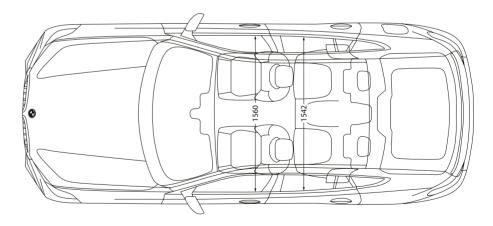
TECHNICAL DATA.

BMW X6		xDrive40i	M50i	xDrive30d	xDrive40d with mild hybrid technology ^{8,9}	M50d
Weight						
Unladen weight EU (xDrive)1	kg	2130	2310	2185	2290	2335
Max. permissible weight (xDrive)	kg	2800	2975	2860	2950	3010
Permitted load (xDrive) ²	kg	745	740	750	735	750
Permitted trailer load, unbraked (xDrive) ³	kg	750	750	750	750	750
Permitted trailer load, braked, max. 12 % gradient/ max. 8 % gradient (xDrive) ^{2, 3}	kg	2700–3500 ⁷ / 2700–3500 ⁷	2700-3500 ⁷ / 2700-3500 ⁷	1900–3500 ⁷ / 1900–3500 ⁷	2700–3500 ⁷ / 2700–3500 ⁷	2700-3500 ⁷ / 2700-3500 ⁷
Luggage capacity	1	580–1530	580–1530	580–1530	580-1530	580-1530
BMW TwinPower Turbo engine ⁴ Cylinders/valves		6/4	8/4	6/4	6/4	6/4
Capacity	Cm ³	2998	4395	2993	2993	2993
Rated output/engine speed	kW (hp)/	250 (340)/ 5500–6500	390 (530)/ 5500–6000	155–195 (211–265)/ 4000	250 (340)/ 4400	294 (400)/ 4400
With mild hybrid technology	kW (hp)	-	-	-	8 (11)	-
Max. torque/engine speed	Nm/rpm	450/1500-5200	750/1800-4600	620/2000-2500	700/1750-2250	760/2000-3000
Type of drive Standard transmission (xDrive)		All-wheel 8-speed Steptronic Sport	All-wheel 8-speed Steptronic Sport	All-wheel 8-speed Steptronic Sport	All-wheel 8-speed Steptronic Sport	All-wheel 8-speed Steptroni Sport
Driving performance						
Top speed (xDrive)	km/h	250 ⁶	250 ⁶	230-213	248	250 ⁶
Acceleration (xDrive) 0–100 km/h	S	5.5	4.3	6.5-8.2	5.5	5.2
Consumption ^{4, 5} - All engines con to the EU6 standard						
Urban (xDrive)	l/100 km	9.6-10.1	13.7–14.2	6.7-7.6	7.1–7.6	8.0
Extra-urban (xDrive)	l/100 km	7.0-7.7	8.5-8.6	5.6-6.1	5.0-5.5	6.3-6.7
Combined (xDrive) Exhaust emissions standard (type-certified)	l/100 km	7.9–8.6 EU6d-temp	10.4-10.6 EU6d-temp	6.0-6.6 EU6d-temp	5.8-6.2 EU6d	6.9–7.2 EU6d-temp
Combined CO ₂ emissions (xDrive)	a/km	181–196	237-242	158-172	153–164	180–189
	gian	83	83	80	80	80
Tank capacity, approx.						
Tank capacity, approx. Wheels/tyres		265/50 R19 W	275/40 R21 Y 315/35 R21 Y	265/50 R19 W	265/50 R19 W	275/40 R21 Y 315/35 R21 Y
Tank capacity, approx. Wheels/tyres Tyre dimensions Wheel size Material		265/50 R19 W 9J x 19 Light alloy		265/50 R19 W 9J x 19 Light alloy	265/50 R19 W 9J x 19 Light alloy	

36 1678 2004







- The figures for performance, fuel consumption and CO₂ emissions refer to vehicles with standard transmission.
 The EC unladen weight refers to a vehicle with standard equipment and does not include any optional extras. The unladen weight includes a 90% full tank and a driver weight of 75 kg. Optional equipment may affect the weight of the vehicle, the payload and the top speed if the selected equipment has an impact on the vehicle's aerodynamics.
 The actual permitted load depends on the actual unladen weight and the maximum permissible weight of the vehicle (see vehicle registration and type plate on the passenger-side B-pillar) and should be determined by every customer himself. Optional equipment may affect the actual unladen weight and the remaining permitted load.
 The actual total weight of the trailer must not exceed the maximum permitted trailer load, taking into account the maximum tow bar download.
 Performance data of petrol engines apply to vehicles using RON 98 fuel. Fuel consumption data apply to vehicles using reference fuels in accordance with EU Regulation 2007/715. Unleaded RON 91 and higher with a maximum ethanol content of 10% (E10) may also be used. BMW recommends RON 95 super unleaded petrol.
 The data for fuel consumption, CO₂ emissions and energy consumption are determined in accordance with the measurements processes as defined by European Regulation (EU) 2007/715 in the applicable version. Data refer to a vehicle with base-level equipment in Germany, and the ranges account for differences according to the selected wheel and tyre size and the optional equipment and may change during the configuration process. Figures have been determined on the basis of the new WLTP test cycle and have been converted back into NEDC figures for comparability. [For these vehicles, values other than those specified here may apply for the assessment of taxes and other vehicle-related charges that are (also) based on CO₂ emissions

Electronically limited.

- Only with factory-fitted trailer tow hitch.
- ⁸ This engine version is not available in all countries. For further information, please contact your local BMW Partner.
 ⁹ Model expected to be available from Q2/2020.





YOUR NEW SPEED DATING APP.

DOWNLOAD NOW THE BMW BROCHURES APP FROM YOUR APP STORE AND DISCOVER DRIVING PLEASURE!

BMW X6 M50i:

BMW TwinPower Turbo 8-cylinder petrol engine, 390 kW (530 hp), 22" M light alloy wheels V-spoke style 747 M Bicolour with mixed tyres, exterior colour in Manhattan metallic, comfort seats for driver and front passenger in BMW Individual full leather trim ,Merino' | Black, interior trim finishers ,Carbon Fibre'.

The models illustrated in this medium show the equipment and configuration options (standard and optional) for vehicles produced by BMW AG for the German market. Alterations in standard and optional equipment and the configurations available for the different models may occur after 11/12/2019, the editorial deadline for this medium, or according to the specific requirements of other markets. Your local BMW Partner is available to provide further details. Subject to change in design and equipment. Of course, each vehicle is designed for economical recycling after its long-running life. You can find more information regarding your end-of-life vehicle on our website **www.bmw.de/recycling**. © BMW AG, Munich, Germany. Not to be reproduced wholly or in part without prior written permission of BMW AG, Munich.

411 999 111 20 1 2020 CB. Printed in Germany 2020.