


DS 7 CROSSBACK PRICE & SPECIFICATION GUIDE


ANUARY 2020











PERFORMANCE LINE

THE SPIRIT OF GRAND TOURING

Available with:

PureTech petrol BlueHDi diesel E-TENSE 4x4 PHEV



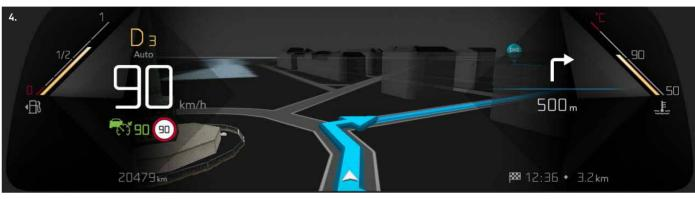
- 1. DS INSPIRATION PERFORMANCE LINE Black Basalt Alcantara[®] and leatherette seats. Perforated leather steering wheel with contrast stitching. Aluminium sport pedals, chrome controls.
- 2. 12 inch HD touchscreen
- 3. DS Connect Nav
- 4. 12.3 inch Digital instrument cluster
- 5. Auto Comfort Pack- Automatic air conditioning, Automatic windscreen wipers, Odour filter
- 6. Mirror Screen Apple CarPlay™ and Android Auto®
- 7. 19 inch 'BEIJING' alloy wheels 19 inch 'LONDON' alloy wheels with E-TENSE 4x4
- 8. PERFORMANCE Line Badging

- 9. Textured Black DS WINGS*
- 10. DS ACTIVE LED VISION headlights
- 11. High Beam Assist

- LED Daytime Running Lights
 DS 3D LED rear lights
 DS ACTIVE SCAN SUSPENSION Standard only with E-TENSE 4x4 and BlueHDi 180 15. Keyless Start







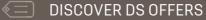




2











3

PRESTIGE

HIGH FASHION & ADVANCED TECHNOLOGY

Available with:

PureTech petrol BlueHDi diesel E-TENSE 4x4 PHEV



IN ADDITION TO PERFORMANCE LINE

1. DS INSPIRATION RIVOLI

- Black Basalt grained leather seats. Claudia and Nappa leather dashboard and door panels with stitching. Premium leather steering wheel. Front and rear carpet mats.
- 2. Heated Front Seats & Massage function
- **3. Electric Seats pack** Electric front seats. Electrically adjustable rear seats backrest. Rear central armrest.

- B.R.M. R180 Timepiece
 Wireless charging for smartphone
 19 inch 'ROMA' alloy wheels 19 inch 'LONDON' alloy wheels with E-TENSE 4x4
- 7. DS ACTIVE SCAN SUSPENSION -Standard only with E-TENSE 4x4, BlueHDi 180 and PureTech 225
- 8. Front parking sensors
 9. Reversing camera
 10. Keyless Entry & Start











4









~ C R O S S B A C K

DS

ULTRA PRESTIGE

THE AVANT-GARDE

Available with:

PureTech petrol BlueHDi diesel E-TENSE 4x4 PHEV



IN ADDITION TO PRESTIGE

- 1. DS INSPIRATION OPERA
- Nappa leather seats with watchstrap design. Nappa leather dashboard and door panels with pearl stitching. Leather grab handles, PolyAmbient interior lighting. Available in Black Basalt or Alezan Brown
- Electric opening panoramic sunroof
 Electrochrome door mirrors

 - 4. Remote tailgate opening with key & handsfree locking
- 20 inch 'TOKYO' alloy wheels
 DS CONNECTED PILOT Semi-autonomous driving, Adaptive Cruise Control with Stop & Go Lane Positioning Assist 7. FOCAL Electra[®] HiFi system
- 8. Crystal controls











6













FOLLOW US



7

E-TENSE 4x4

AVAILABLE WITH: PERFORMANCE LINE, PRESTIGE AND ULTRA PRESTIGE

Plug-in Hybrid

300 hp

4 wheel drive

Electric range: 34 – 40 miles (WLTP)

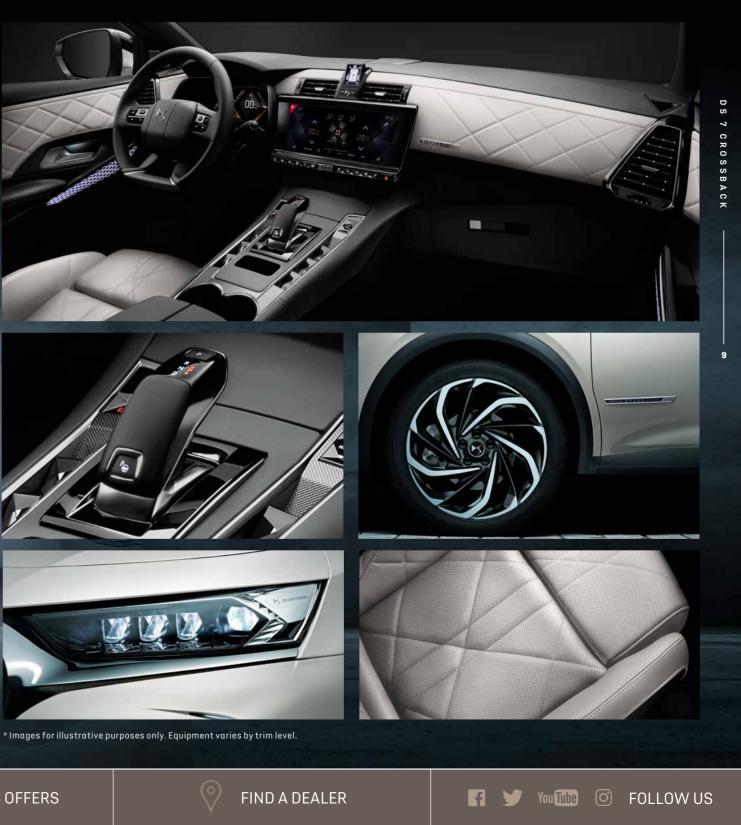
CO₂ emissions: 33 - 37 g/km

Charging to 100%:

1 hour 45 minutes (7kW Accelerated charging via Home Charging Unit)







8





BOOK A TEST DRIVE





PRICES

20:32

20.5

Engine	LCDV Code		0₂ km	First Year	Ins. Group	Basic	V.A.T.	Total	'On The Road'	P11D	B.I.K Tax
		Vehicle Low	Vehicle High	VED*	(1-50)	M.R.R.P.	V.A.I.	M.R.R.P.	M.R.R.P.*	Value	Rate
PERFORMANCE LINE											
PureTech 130 Manual	1SX8SUKLHKTOA016	120	125	£170	21E	£26,000.00	£5,200.00	£31,200	£32,125	£31,900	29%
PureTech 180 Automatic	1SX8SUKNS1T0A016	119	126	£170	25E	£28,916.67	£5,783.33	£34,700	£35,625	£35,400	29%
BlueHDi 130 Manual	1SX8SUKMAKTOA016	102	108	£170	22E	£27,000.00	£5,400.00	£32,400	£33,325	£33,100	29%
BlueHDi 130 Automatic	1SX8SUKMA1T0A016	100	106	£170	22E	£28,250.00	£5,650.00	£33,900	£34,825	£34,600	29%
BlueHDi 180 Automatic	1SX8SUKKA1T0A016	113	124	£210	29E	£31,050.00	£6,210.00	£37,260	£38,225	£37,960	33%
E-TENSE 4x4	1SX8SUKNK2T0A016	33	37	£0	37E	£39,141.67	£7,828.33	£46,970	£47,725	£47,670	16%
PRESTIGE											
PureTech 180 Automatic	1SX8SUNNS1T0A016	119	126	£170	25E	£32,250.00	£6,450.00	£38,700	£39,625	£39,400	29%
PureTech 225 Automatic	1SX8SUNNR1T0A016	125	130	£170	29E	£33,466.67	£6,693.33	£40,160	£41,085	£40,860	30%
BlueHDi 130 Manual	1SX8SUNMAKT0A016	102	108	£170	23E	£29,500.00	£5,900.00	£35,400	£36,325	£36,100	29%
BlueHDi 130 Automatic	1SX8SUNMA1T0A016	100	106	£170	23E	£30,750.00	£6,150.00	£36,900	£37,825	£37,600	29%
BlueHDi 180 Automatic	1SX8SUNKA1T0A016	113	124	£210	30E	£33,550.00	£6,710.00	£40,260	£41,225	£40,960	33%
E-TENSE 4x4	1SX8SUNNK2T0A016	33	37	£0	37E	£41,641.67	£8,328.33	£49,970	£50,725	£50,670	16%
ULTRA PRESTIGE											
PureTech 225 Automatic	1SX8SUTNR1T0A016	125	130	£170	31E	£37,925.00	£7,585.00	£45,510	£46,435	£46,210	30%
BlueHDi 130 Automatic	1SX8SUTMA1T0A016	100	106	£170	23E	£35,208.33	£7,041.67	£42,250	£43,175	£42,950	29%
BlueHDi 180 Automatic	1SX8SUTKA1T0A016	113	124	£210	31E	£38,008.33	£7,601.67	£45,610	£46,575	£46,310	33%
E-TENSE 4x4	1SX8SUTNK2T0A016	33	37	£0	39E	£46,100.00	£9,220.00	£55,320	£56,075	£56,020	16%

DS CONNECTED PILOT is a driver assistance function that takes us one step closer to autonomous driving. This innovative aid automatically regulates speed in relation to the vehicle ahead and controls the steering to keep DS 7 CROSSBACK in the middle of its lane. You can activate it at up to 112mph (depending on local road laws). It makes for driving that's safer and less stressful in traffic jams or on motorways.



YOUR TIME IS OUR PRIORITY DS DELIVERY VALET allows you to benefit collection of your old vehicle. PRICE: £195 inc. VAT

From January 2019 all models are Type Approved according to Worldwide Harmonised Light-Duty Vehicles Test Procedure (WLTP). WLTP is the new official test regime and replaces the New European Driving Cycle (NEDC). The CO₂ data has been converted from WLTP back to NEDC-equivalent values in accordance with current vehicle tax and Company Car Tax (CCT) legislation. Two values for CO₂ are shown per version, these are the 'Vehicle High' value and the 'Vehicle Low'² value. For transparency and clarity, the 'Vehicle High' value has been converted from WLTP back to NEDC-equivalent values in accordance with current vehicle tax and Company Car Tax (CCT) legislation. Two values for CO₂ are shown per version, these are the 'Vehicle High' value and the 'Vehicle Low'² value. For transparency and clarity, the 'Vehicle High' value has been current vehicle High' and 'Vehicle Low'. For full information, including WLTP fuel consumption data, please see technical specification pages, or refer to your nearest DS retailler.* An additional annual tax rate applies in years 2 to 6 for vehicles with a list price (Which Includes basic price, VAT, delivery cost and additional options) in excess of £40,000. 'Vehicle High = High specifications vehicle fitted with maximum available options. ² Vehicle Low = Standard specifications vehicle fitted with minimal options. All diesel engines are fitted with a Diesel Particulate Filter System. Insurance groups (1:50) are an indication only, please consult your insurance company for further details. *The Manufacturer's '0n The Road' Recommended Retail Price includes the following; Delivery to Dealer and Number Plates £583.33, VAT. Effic.67, Government First Registroinor Fee £56 and Graduated Vehicle Excise Duty, Figures quoted reflect a range of configurations (including non-UK market vehicles) and are subject to changes resulting from ongoing product development, range evolutions, testing and evaluations.

CONFIGURE YOUR DS

BOOK A TEST DRIVE

DISCOVER DS OFFERS



DS DELIVERY VALET allows you to benefit from the delivery of your new or used DS to the address of your choice and

You Tube

f

DS 7 CROSS

0 K

11

DS ACTIVE LED VISION

The headlights on DS 7 CROSSBACK feature full LED technology. Each one comprises three rotating modules with an animated "Magic 3D" function and a main LED projector. They also include the Adaptive Front System (AFS), a function designed to adapt the lighting to the road. This modern technology contributes to both comfort and safety through its variable power, clear visibility and immediate activation with clear, automatic signals.

At night, the Adaptive Front System function manages different lighting modes for each driving situation. For each one, the angle and intensity of the main headlights and modules vary in order to increase or reduce the range of the beam. The modules swivel and dip to widen or direct the beam to light up the roadside to a greater or lesser extent. This function is active only if the lighting is in automatic mode and can be deactivated via the central touchscreen.

TOWN BEAM

The projector beams are of medium intensity with the modules turned outwards. This makes the beam wider, enabling the driver to see potential hazards (such as pedestrians, junctions, etc.) on the roadside more easily The beam range is 280m. This lighting mode is activated after three seconds at a speed below 30mph.

COUNTRY BEAM

The beam is straighter with intensity increased for the projectors and reduced for the modules. In this way, the field of vision is directed towards the front (better suited to country roads), while being sufficiently wide to see any potential sources of danger on the roadside. The beam range is 330m. This lighting mode is activated after two seconds at a vehicle speed of over 30mph.

HIGH BEAM

This lighting mode can be activated at any time by the Automatic High Beam function, independently of the Adaptive Front System functions. It adapts automatically to the vehicle speed and angle of the steering wheel.

The power and range of the beam are set to maximum in order to effectively light up the length and breadth of the road. The modules are raised and positioned centrally, in line with the vehicle. At the same time, their range is increased. The beam range is 520m.

ADVERSE WEATHER

This lighting mode is activated automatically at any time, when the wipers are activated. The beam is wider. The power of the modules is increased to enable the driver to see the white lines on the road more easily.

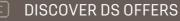
The intensity of the main beam is reduced in order to improve the driver's vision, taking into account possible reflections from the wet road. The beam range is 330m.



MOTORWAY BEAM

The projectors and modules create a cone of light with a raised beam, suitable for fast roads. Although similar to Country Beam, the modules create a more intense beam. The projectors and modules are raised slightly in order to increase range. The beam range is 370m. This lighting mode is activated after five seconds at a vehicle speed of 70mph.





WELCOME LIGHTING

LOCKING/UNLOCKING

When the driver unlocks the vehicle using the plip or keyless access function, the vehicle initiates a "Welcome" sequence.

The headlights and modules give off a purple light, as if the car were waking up.

FOLLOW ME HOME

The automatic 'Follow me Home' lighting function leaves the headlights illuminated for a short time after the vehicle is locked, in order to light a path for passengers at night.

LOCATION

FIND A DEALER

This lighting function allows you to activate the headlights and indicators to help you find your car. for instance in a ¹³ crowded car park.

MARKER LIGHTS

When stopping at the road side, this lighting function makes sure other road users can see you clearly. The LED Daytime Running Lights and 3D rear lights are activated on the road side.

SCROLLING INDICATORS

These distinctive, high-tech features underline the expressive looks of DS 7 CROSSBACK's light signature. They comprise a line of LEDs scrolling in segments towards the outside, in the direction of travel. They also include a onetouch activation function.



f







NEW GENERATION OF DRIVING AIDS

DS NIGHT VISION*

Using the infrared camera in the radiator arille, DS NIGHT VISION* improves visibility during the night.

This new technology is able to identify pedestrians and animals over 50cm tall up to a distance of 100m. Added to this, increased light intensity improves overall visibility up to 300m in front.

The digital instrument panel clearly displays the situation in front of the vehicle (in greyscale) for the driver. Hazards are highlighted in yellow, changing to red as they get closer.

This technology identifies pedestrians and animals on the road during the night.

All sources of danger which are in movement are over lined in red on the instrument cluster in order to warn and alert the driver about their presence.

DS 7 CROSSBACK is the first vehicle in the C-SUV segment to make this technology available.

14



EXTENDED TRAFFIC SIGN RECOGNITION**

This system recognises speed signs along with a number of other traffic signs and displays them on the instrument panel for the driver. This function contributes to enforcing the highway code as well as increasing safety. The signs recognised include Stop, One Way, No overtaking, End of no overtakina.

This system recognises speed signs along with a number of other traffic signs and displays them on the instrument panel.



DS ACTIVE SCAN SUSPENSION

DS ACTIVE SCAN SUSPENSION* analyses the road ahead and adjusts automatically, making DS 7 CROSSBACK able to handle imperfections in the road's surface with ease.


This innovative technology employs a camera placed behind the windscreen connected electronically to the front and rear axles. This works with four height sensors and three accelerometers to gauge DS 7 CROSSBACK's reactions such as speed, steering wheel angle and braking.

Data is transmitted in real time to an electronic control unit, which governs each wheel independently.

Based on this data, the control unit is continually making the suspension firmer or softer.

DS ACTIVE SCAN SUSPENSION uses swift reactions and finesse to improve comfort on the move and create a unique, smooth driving experience.

DS ACTIVE SCAN SUSPENSION is a world première: a DS innovation, available exclusively on DS 7 CROSSBACK



This function is available between 8mph and 70mph and has three different modes:

- Sports
- Normal (this is the default mode)
- Comfort Camera

The DS ACTIVE SCAN SUSPENSION is linked to the DS SENSORIAL DRIVE option.

* Availability depending on versions. Please refer to the specifications pages for more details


* Part of the DS NIGHT VISION Pack. ** Part of the Advanced Safety Pack.

CONFIGURE YOUR DS



BOOK A TEST DRIVE

DISCOVER DS OFFERS



DS CONNECTED PILOT

DS CONNECTED PILOT is a step closer to autonomous driving, but still allows you to retake full control of the car at any point. The innovative system regulates the speed and distance in relation to the vehicle in front, while the Stop & Go function allows DS 7 CROSSBACK to come to a complete stop, and set off again.

Lane Keeping Assist works in conjunction to position DS 7 CROSSBACK precisely in its lane by controlling the steering. This system is particularly well suited to motorways, provided that the white lines are clearly visible. While the driver must still remain focused on the road ahead, it makes for driving that's safer and less stressful.

The driver enters a reference speed in the Adaptive Cruise Control Stop & Go (from 20 mph), and activates the Lane Keeping Assist using a button on the right of the dashboard.

To remain active, the system requires the driver to keep his/her hands on the steering wheel, even without the need to steer.

The driver can take back control at any time by applying torque to the steering wheel (to cancel Lane Keeping Assist), pressing the button to deactivate the function or braking (cancels Active Cruise Control Stop & Go).

This system combines the new Adaptive Cruise Control Stop & Go and the Lane Keeping Assist (Part of the Premium Safety Pack) to manage driving in semi-autonomous mode, in specific conditions. The vehicle manages steering and speed.

DS 7 CROSSBACK is the first vehicle in the C-SUV segment to make this technology available.



f

EQUIPMENT SPECIFICATION

Option availability varies according to version/engine/trim level. Some options are only available as part of a pack. Please refer to the options section for further information.

• Standard equipment \circ Optional equipment \diamond Optional as part of a DS Collection pack

		RMANCE ine	PRE	PRESTIGE		TRA STIGE
	PureTech BlueHDi	E-TENSE 4x4	PureTech BlueHDi	E-TENSE 4x4	PureTech BlueHDi	E-TENSE 4x4
UPHOLSTERY						
DS Inspiration PERFORMANCE Line		•				
Black Basalt Alcantara® and leatherette	•	•				
DS Inspiration PERFORMANCE Line - LEATHER						
Black Basalt grained leather seats, Alcantara® décor, Electric front seats, heated front seats,	0	0				
massage function for front seats. Electrically adjustable rear seats with central armrest, B.R.M R180 Timepiece						
DS Inspiration RIVOLI						
Black Basalt grained leather			•	•		
DS Inspiration RIVOLI						
Pearl Grey grained leather			0	0	0	0
DS Inspiration OPERA					•	•
Art Black Basalt Nappa leather with watchstrap design					•	•
DS Inspiration OPERA			0		0	
Bi-tone Alezan Brown and Basalt Black Nappa leather with watchstrap design						
WHEELS						
19 inch 'BEIJING' diamond-cut alloy wheels	•					
Petrol and Diesel versions only	•					
19 inch 'ROMA' diamond-cut alloy wheels			•			
Petrol and Diesel versions only 19 inch 'LONDON' diamond-cut alloy wheels						
E-TENSE Only		•		•		0
20 inch 'TOKYO' diamond-cut alloy wheels					•	•
Black centre caps			•		•	
Carmine centre caps	•	•				
Polar white centre caps						
E-TENSE Only				•		•
Space saver spare wheel	•		•			
Not available on E-TENSE versions	•		•		•	
IN CAR ENTERTAINMENT						
12.3 inch digital instrument cluster	•	•	•	•	•	•
12 inch HD touchscreen	•	•	•	•	•	•
Bluetooth® handsfree and media streaming with USB socket	•	•	•	•	•	•
DS Connect Nav	•	•	•	•	•	•
8 speakers	•	•	•	•	•	•
Mirror Screen – with Apple CarPlay™ and Android Auto®	•	•	•	•	•	•
Two rear USB sockets	•	•	•	•	•	•
DAB digital radio	•	•	•	•	•	•
Voice recognition	•	•	•	•	•	•
DS Connect Box – emergency & assistance system FOCAL Electra® HiFi system	•	•	•	•		
Wireless charging for Smartphone		0	0	U	•	•
Part of the optional Premium Technology Pack	\$		•	•	•	•

Electronic Stability Program
Hill Start Assist
Tyre Pressure Monitoring System
DS ACTIVE SCAN SUSPENSION
*Standard only with E-TENSE, BlueHDi 180 and PureTech 225
Electric power steering
Electric parking brake
Height & depth adjustable steering whee
Stop & Start function

	PERFORMANCE		PRE	STIGE		TRA STIGE
	PureTech BlueHDi	E-TENSE 4x4	PureTech BlueHDi	E-TENSE 4x4	PureTech BlueHDi	E-TENSE 4x4
DRIVER INFORMATION						
ESP	•	•	•	•	•	•
Electronic Stability Program Hill Start Assist	•		•		•	
Tyre Pressure Monitoring System	•	•	•	•	•	•
DS ACTIVE SCAN SUSPENSION	•	•	•	•	•	•
Standard only with E-TENSE, BlueHDi 180 and PureTech 225	•	•	•*	•	•	•
Electric power steering	•	•	•	•	•	•
Electric parking brake	•	•	•	•	•	•
Height & depth adjustable steering wheel	•	•	•	•	•	•
Stop & Start function	•	•	•	•	•	•
SAFETY AND SECURITY						
Rear parking sensors	•	•	•	•	•	•
Driver, front passenger, front lateral and curtain airbags	•	•	•	•	•	•
Rear curtain airbags	•	•	•	•	•	•
ight adjustable front seatbelts with pretensioners and front and rear load limiter	•	•	•	•	•	•
Two rear ISOFIX mounting points	•	•	•	•	•	•
Cruise control with speed limiter	•	•	•	•	•	•
Speed Limit Recognition Warning	•	•	•	•	•	•
Driver Attention Warning Instrument panel warning to take a break after two hours driving.	•	•	•	•	•	•
Emergency braking system	•	•	•	•	•	•
Lane Departure Warning	•	•				
Advanced Safety Pack – Active Blind Spot Detection, Lane Keeping Assist, Extended Traffic Sign Recognition, Driver Attention Alert	0	0	•	•	•	•
DS Connected Pilot – Semi-autonomous driving, Adaptive Cruise Control with Stop & Go, Lane Positioning Assist *Part of the optional Premium Safety Pack	\$*	\$*	\$*	\$*	•	•
Front parking sensors *Part of the optional Premium Safety Pack	0	0	•	•	•	•
Reversing camera Includes front parking sensors. *Part of the optional Premium Safety Pack	0	0	•	•	•	•
DS PARK PILOT – Autonomous parking system. Not available with E-TENSE versions					•	
INTERIOR STYLE						
Perforated leather steering wheel with contrast stitching	•	•				
Premium leather steering wheel			•	•	•	•
Aluminium sport pedals	•	•	•	•	•	•
Front and rear carpet mats Badged with the name of the DS Inspiration			•	•	•	•
PERFORMANCE Line badged front and rear carpet mats	•	•				
B.R.M R180 Timepiece			•	•	•	•
Chrome controls	•	•	•	•		
Crystal controls					•	•
DS Sensorial Drive – Cashmere or Titanium modes Not available on E-TENSE versions Purple and carmine colours animate the touchscreen	•		0		0	

Perforated leather steering wheel with contrast stitching	
Premium leather steering wheel	
Aluminium sport pedals	
Front and rear carpet mats	
Badged with the name of the DS Inspiration	
PERFORMANCE Line badged front and rear carpet mats	
B.R.M R180 Timepiece	
Chrome controls	
Crystal controls	
DS Sensorial Drive – Cashmere or Titanium modes Not available on E-TENSE versions Purple and carmine colours animate the touchscreen	

FIND A DEALER

Hei



FI You De FOLLOW US

		RMANCE	PRE	STIGE		TRA STIGE
	PureTech BlueHDi	E-TENSE 4x4	PureTech BlueHDi	E-TENSE 4x4	PureTech BlueHDi	E-TENSE 4x4
SEATING						
Comfort Seats Pack – Height adjustable front passenger seat,						
Driver lumbar adjustment, Rear armrest, Rear ski flap		•				
front seats. Electrically adjustable rear seats backrest. Rear central armrest						
Replaces ski flap	0	0	•	•	•	•
Heated front seats			•	•	•	•
Front seats with rear pocket		•	•	•	•	•
Massage function for front seats			•	•	•	•
Ventilated front seats					•	•
Electric lumbar adjustment		•				
Electrically adjustable front seat cushion Electrically adjustable rear seats backrest			•	•	•	•
40/60 split rear seats backrest		•				
		-			-	
LIGHTING & VISIBILITY						
Acoustic and tinted windscreen	•	•	•	•	•	•
Dark tinted rear windows		•	•	•	•	•
Laminated front and rear windows	0	•	0	•	•	•
Automatic lighting at car unlocking	•	•	•	•	•	•
Automatic headlamps lighting		•	•	•	•	•
Manual 'Follow me Home' lighting		•				
Automatic 'Follow me Home' lighting			•	•	•	•
LED Daytime Running Lights		•	•	•	•	•
DS ACTIVE LED VISION		•	•	•	•	•
High beam assist		•	•	•	•	•
LED front fog lights with cornering light function DS 3D LED rear lights		•	•	•	•	
Full LED standard interior lighting			•	•	•	•
Full LED stationard interior lighting		•	•	•		
PolyAmbient interior lighting with gloss black interior door handle						
Interior LED lighting, including 9 colours						
Also includes gloss black interior door handles		\$*	\$*	\$*	•	•
*Depending on trim levels, part of the optional Halo Pack or						
Premium Technology Pack						
STORAGE						
Front double cup holder		•	•	•	•	•
Rear double cup holder		•	•	•	•	•
Open storage on driver side Front closed storage		•	•	•	•	•
Front control armrest with storage						
Rear central armrest with storage						
Front and rear door storage		•	•	•	•	•
Rear ski flap						
Not compatible with electrically adjustable rear seats option	•	•				
PAINT						
Polar White body colour	•	•	•	•	•	•
EVTENIOS OTULS						
EXTERIOR STYLE						
Gloss Black exterior door mirrors		•	•	•	•	•
Body coloured door handles		•				
Body coloured door handles with chrome			•	•	•	•
Inox windows surrounding		•	•	•	•	•
Gloss Black front grille		•	•	•	•	•
Chrome DS WINGS			•	•	•	•
Textured Black DS WINGS	•	•	0	0	0	0

Electric fr

18

C R O S S B A C K

~ DS

FIND A DEALER

PERFOR	MANCE ne	PRES	TIGE	UL1 PRES	TRA STIGE
ıreTech lueHDi	E-TENSE 4x4	PureTech BlueHDi	E-TENSE 4x4	PureTech BlueHDi	E-TENSE 4x4
		Biddinbi		Biddinbi	
		•	•	•	•
•					
	•		•		•
•	•	•	•	•	•
•					
	•		•		•
			•		•
5	•	•	•	•	•
		•	•	•	•
•	•	•	•	•	•
\$*	\$*	\$*	\$*	•	•
•	•	•	•	•	•
•	•				
\$*	\$*	•	•	•	•
•	•	•	•	•	•
•	•	•	•	•	•
◇ *	\$*	\$*	\$*	•	•
•	•	•	•	•	•
•	•	•	•	•	•
		0		•	
•	•	•	•	•	•
		•	•	•	•
•	•	•	•	•	•
•	•	•	•	•	•
				•	•
•	•	•	•	•	•
•					
•	•	•	•	•	•
•	•	•	•	•	•

DS ~ C R O S S B A C K

19

EXTERIOR COLOURS

(F) Flat (M) Metallic (P) Pearlesecent

BODY COLOURS



POLAR WHITE (F)



PERLA NERA BLACK (M)



BYZANTIN GOLD (P)

E-TENSE EXCLUSIVE



PEARL CRYSTAL



CUMULUS GREY (M)



PEARL WHITE (P)

ANDRADITE BROWN (P)



PLATINUM GREY (M)



INK BLUE (P)




BODY COLOUR	ORDER CODE	PERFORMANCE Line	PRESTIGE	ULTRA PRESTIGE
FLAT PAINT Polar White (F)	POWP	•	•	•
METALLIC PAINT				_
Cumulus Grey (M)	M0F4	£595	£595	£595
Platinum Grey (M)	MOVL	£595	£595	£595
Perla Nera Black (M)	M09V	£595	£595	£595
PEARLESCENT PAINT				
Pearl White (P)	M6N9		£795	£795
Absolute Red (P)	M5F3	£795	£795	£795
Ink Blue (P)	MOKU		£795	£795
Andradite Brown (P)	морв		£795	£795
Byzantin Gold (P)	MONZ		£795	£795
E-TENSE EXCLUSIVE PAINT				
Pearl Crystal	морн	£695	£695	£695

• Standard equipment







20

FOLLOW US

DS 7 C R O S S B A C K

21



For availability information, please refer to the options page.

19 INCH



BEIJING

DIAMOND-CUT

ALLOY WHEELS



ROMA DIAMOND-CUT ALLOY WHEELS



LONDON DIAMOND-CUT ALLOY WHEELS



20 INCH

токуо DIAMOND-CUT ALLOY WHEELS

DS INSPIRATIONS

• Standard equipment



DS INSPIRATION PERFORMANCE Line BLACK BASALT

BLACK BASALT



DS INSPIRATION RIVOLI PEARL GREY



DS INSPIRATION OPERA BLACK BASALT


22

ALLOY WHEELS	ORDER CODE	PERFORM	IANCE Line	PRESTIGE		ULTRA PRESTIGE	
		PureTech BlueHDi	E-TENSE 4x4	PureTech BlueHDi	E-TENSE 4x4	PureTech BlueHDi	E-TENSE 4x4
19 INCH							
19 inch 'BEIJING' diamond-cut alloy wheels (petrol and diesel versions)	ZHFL	•					
19 inch 'ROMA' diamond-cut alloy wheels (petrol and diesel versions)	ZHFH			•			
19 inch 'LONDON' diamond-cut alloy wheels (E-TENSE versions)	ZHFJ	£100	•	£100	•	NO COST	NO COST
20 INCH							
20 inch 'TOKYO' diamond-cut alloy wheels*	ZHFK					•	•

DSINSPIRATION UPHOLSTE Black Basalt Alco DS Inspiration PERFORMANCE Line and leathere Black Basalt grained l Alcantara[®] décor, Electi heated front seats, mas DS Inspiration PERFORMANCE Line LEATHER for front seats. Electrica rear seats with cent B.R.M R180 Tim Black Basalt grain DS Inspiration RIVOLI Pearl Grey grained Art Black Basalt Nappo watchstrap de **DS Inspiration OPERA** *Not available on E-TENSE 4x4 versions Alezan Brown Nappa watchstrap de

• Standard equipment * Not available with BlueHDi 130 and PureTech 130 engines











DS INSPRIATION PERFORMANCE Line LEATHER

DS INSPIRATION RIVOLI BLACK BASALT





DS INSPIRATION OPERA ALEZAN BROWN

FOLLOW US

RY	ORDER CODE	PERFORMANCE Line	PRESTIGE	ULTRA PRESTIGE
cantara® ette	56FV	•		
leather seats, tric front seats, issage function cally adjustable tral armrest nepiece	57FV	£2,750		
ied leather	57FE		•	
edleather	57FW		£200	NO COST
a leather with lesign	4HF0			•
leather with esign*	4HFI		£2,750	NO COST

F Y

You Tube

ㅈ

23

DS COLLECTIONS

24

C R O S S B A C K

D S 7

DS COLLECTIONS	Order Code	I ERI ORMANOE		PRES	STIGE	ULTRA PRESTIGE	
		PureTech BlueHDi	E-TENSE 4x4	PureTech BlueHDi	E-TENSE 4x4	PureTech BlueHDi	E-TENSE 4x4
TECHNOLOGY COLLECTION							
Premium Technology Pack – Wireless charging for Smartphone, FOCAL Electra® HiFi system, PolyAmbient interior lighting Interior LED lighting, including 9 colours. Also includes gloss black interior door handles	J5HP / J5HQ	£1,340		£1,190			
COMFORT & CONVENIENCE COLLECTION							
Premium City Pack – Front parking sensors, Reversing camera, Semi-autonomous parking system (DS PARK ASSIST), 360 Vision, Remote tailgate opening with key & handsfree locking (loaded arm access), Keyless entry and start Available for manual versions only	J5AB	£1,950		£980			
STYLE COLLECTION							
DS Black Pack – Textured Black DS Wings, Textured Black rear bumper	PDEA			£295	£295	£295	£295
Halo Pack – Electric opening panoramic sunroof, PolyAmbient interior lighting, Electrically adjustable and folding door mirrors Includes polished Inox roof bars. Interior LED lighting, including 9 colours. Also includes gloss black interior door handles. Includes DS LED spotlight	J5HU	£1,320		£1,320			
SAFETY & SECURITY COLLECTION							
DS Night Vision Pack – DS Night Vision, Reversing camera, 360 Vision	N101	£1,400	£1,400	£1,400	£1,400	£1,400	£1,400
Advanced Safety Pack – Active Blind Spot Detection, Lane Keeping Assist, Extended Traffic Sign Recognition, Driver Attention Alert	ZV67 / ZVDB	£700	£700				
Premium Safety Pack – DS CONNECTED PILOT, Driver Attention Monitoring, Lane Keeping Assist, Extended traffic sign recognition, Active blind spot detection Semi-autonomous driving. Includes Adaptive Cruise Control Stop & Go and Lane Positioning Assist	ZVAM / ZVCZ	£1,450	£1,450	£750	£750	£250	£250

STAND ALONE OPTIONS

DPHOLSTERY DS INSPIRATION PERFORMANCE Line LEATHER - Black Basalt grained eather seats, Alcantara" décor, Electric front seats, heated front seats, massage function for front seats. Electrically adjustable rear seats with central armrest, B.R.M R180 Timepiece DS INSPIRATION RIVOLI - Pearl Grey DS INSPIRATION OPERA - Bi-tone Alezan Brown and Basalt Black Nappa leather with watchstrap design WHEELS 19 inch 'LONDON' diamond-cut alloy wheels SAFETY & SECURITY DS ConnectedCAM COMFORT & CONVENIENCE	57FV 57FW 4HFI ZHFJ L701 WY35 HJ03	PureTech BlueHDi £2,750 £100 £400 £450	E-TENSE 4x4 £2,750 £400	PureTech BlueHDi £200 £2,750 £100 £400	£200	PureTech BlueHDi NO COST NO COST	E-TENSE 4x4 NO COST NO COST
DS INSPIRATION PERFORMANCE Line LEATHER – Black Basalt grained eather seats, Alcantara" décor, Electric front seats, heated front seats, massage function for front seats. Electrically adjustable rear seats with central armrest, B.R.M R180 Timepiece DS INSPIRATION RIVOLI – Pearl Grey DS INSPIRATION OPERA – Bi-tone Alezan Brown and Basalt Black Vappa leather with watchstrap design WHEELS I9 inch 'LONDON' diamond-cut alloy wheels SAFETY & SECURITY DS ConnectedCAM COMFORT & CONVENIENCE	57FW 4HFI ZHFJ L701 WY35	£100 £400	£400	£2,750 £100		NO COST	NO COST
eather seats, Alcantara [®] décor, Electric front seats, heated front seats, massage function for front seats. Electrically adjustable rear seats with central armrest, B.R.M R180 Timepiece DS INSPIRATION RIVOLI – Pearl Grey DS INSPIRATION OPERA – Bi-tone Alezan Brown and Basalt Black Nappa leather with watchstrap design WHEELS 19 inch 'LONDON' diamond-cut alloy wheels SAFETY & SECURITY DS ConnectedCAM COMFORT & CONVENIENCE	57FW 4HFI ZHFJ L701 WY35	£100 £400	£400	£2,750 £100		NO COST	NO COST
DS INSPIRATION RIVOLI – Pearl Grey DS INSPIRATION OPERA – Bi-tone Alezan Brown and Basalt Black Vappa leather with watchstrap design WHEELS I9 inch 'LONDON' diamond-cut alloy wheels SAFETY & SECURITY DS ConnectedCAM COMFORT & CONVENIENCE	4HFI ZHFJ L701 WY35	£400		£2,750 £100		NO COST	NO COST
DS INSPIRATION OPERA – Bi-tone Alezan Brown and Basalt Black Nappa leather with watchstrap design WHEELS 19 inch 'LONDON' diamond-cut alloy wheels SAFETY & SECURITY DS ConnectedCAM COMFORT & CONVENIENCE	4HFI ZHFJ L701 WY35	£400		£2,750 £100		NO COST	NO COST
9 inch 'LONDON' diamond-cut alloy wheels SAFETY & SECURITY DS ConnectedCAM COMFORT & CONVENIENCE	L701 WY35	£400			£400	0/77	
SAFETY & SECURITY DS ConnectedCAM COMFORT & CONVENIENCE	L701 WY35	£400			£400	0/17	
DS ConnectedCAM COMFORT & CONVENIENCE	WY35			£400	£400	o /	
COMFORT & CONVENIENCE	WY35			£400	£400	0/00	
		£450				£400	£400
		£450					
Reversing camera with front parking sensors	HJ03		£450				
Extended bi-zone automatic air-conditioning Only available for Automatic versions		£200	£200	£200	£200	£200	£200
Remote tailgate opening with key & handsfree locking (loaded rum access) and keyless entry & start	D501	£850	£850	£400	£400		
Electrochrome door mirrors	HU23			£120	£120		
Nireless charging for Smartphone Electric front seats	E301 WACR	£150 £825	£150 £825				
DRIVER INFORMATION							
Fowbar With BlueHDi 180: limited trailed weight is 1.8T/2T (with/without panoramic sunroof)	AQ08	£600	£600	£600	£600	£600	£600
DS ACTIVE SCAN SUSPENSION PERFORMANCE Line: Standard for BlueHDi 180 and E-TENSE versions Optional only with PureTech 180 Automatic	VU02	£1,000					
Advanced Traction Control Offers additional drive modes for optimised performance on rough terrain: Mud, Sand and Snow. Does not include mud/snow tyres. Speak to your DS	UF02	£150		£150		£150	
Retailer for information on purchasing all-terrain tyres.							
NTERIOR STYLE							
OS Sensorial Drive Cashmere or Titanium modes	QM02			£150		£150	
Purple and carmine colours animate the touchscreen Electric panoramic sunroof	0K02	£1,200	£1,200	£1,200	£1,200		
IGHTING & VISIBILITY							
aminated front and rear windows	S004	£150		£150			
N-CAR ENTERTAINMENT							
OCAL Electra® HiFi system 515-watt amplifier, 14 speakers, 8 inch subwoofer	UN02	£990	£990	£990	£990		
PAINT							
Metallic paint		£595	£595	£595	£595	£595	£595
Pearlescent paint E-TENSE exclusive paint		£795	£795 £695	£795	£795 £695	£795	£795 £695

FIND A DEALER



DISCOVER DS OFFERS

DS 7 CROSSBACK

25

FI You 🗰 🗿 FOLLOW US

DISCOVER MyDS APP



A MOBILE APP CONNECTED TO YOUR DS



A carefully designed App which lets you connect with your DS and its everyday surroundings, before, during or after driving it.



ENHANCE YOUR DRIVING EXPERIENCE



MyDS App has been designed to allow you to connect to your DS, its environment, and the world of bespoke DS Only MyDS App also allows you to access to exclusive DS Only You services whenever you want. Each of the technologies You services: available in your DS or smartphone will let you extend the • Find your local DS Store or Salon. driving experience before, during and after each journey.

MANAGE YOUR JOURNEYS

MyDS App keeps a history of your journeys. It allows you to see how far you travelled, and how much you spent on fuel. It is the perfect solution for monitoring your fuel consumption, or claiming expenses if you drive for work.

LOCATE YOUR DS

- MyDS App remembers where you parked your car.
- Whether you've parked in the city, or at a festival, you'll be able to find your DS with ease.

SERVICING REMINDERS

- 2. Point your smartphone's camera at any part of your • MyDS App will notify you when your next service is due. DS, and the Scan MyDS App will display the relevant • You can book your service directly from the app. information from your handbook.

STAY UP TO DATE

- Receive the latest news and offers from DS Automobiles.
- If you own more than one DS, you can manage multiple vehicles from the same app.
- Manage updates for your satellite navigation.

26





BOOK A TEST DRIVE

DISCOVER DS OFFERS



ACCESS TO DS ONLY YOU SERVICES

- Book your next service appointment. Choose to have DS collect and deliver your car, with DS Delivery Valet.
- Join DS Club Privilege, exclusive to owners of DS vehicles.
- Access exclusive events, discounts and unique experiences.
- DS at your service* and DS Assistance phone number.
- Enjoy occasional vehicle rental with DS Rent*.

f

SCAN MVDS APP

Access your digital DS handbook with your smartphone with the Scan MyDS App.

1. Download the digital handbook on your smartphone.

* Coming soon

ONLÝ/OU THE DS EXPERIENCE

MAKE THE CHOICE OF DS EXCELLENCE

Inspired by you and created for you, Only You is an exclusive programme offering services tailored to your personal needs. Enjoy a tailor-made programme for a unique DS experience.

Your Only You services are directly accessible via MyDS App, or by using the dedicated telephone number*.



0800 877 8455

Available Monday to Saturday 8am to 6pm. A DS representative will answer your questions and deal with your requests.



CONNECT TO EXCLUSIVE SERVICES • • •

A driving partner that's always ready to help,

MyDS App gives you direct access to the

exclusive Only You services package and allows

you to stay permanently connected to your DS.

DS ASSISTANCE

MyDS APP. THE KEY TO YOUR DS UNIVERSE

Compatible with all DS models.

• • •

PREFERENTIAL ACCESS TO NEW EXPERIENCES To drive a DS is to enter a world of French excellence and refinement. For an unforgettable experience. DS has created the DS Club Privileae. To benefit from your five-year membership, simply register via MyDS App. Available directly on your smartphone, this exclusive world puts your desires centre stage

DISCOVER THE DS UNIVERSE THROUGH EXCLUSIVE AND ORIGINAL EVENTS AND ENJOY **EXCLUSIVE BENEFITS:**

Private events, exhibition previews, cooking lessons with a Michelin-starred chefor meetings with leading experts in French Savoir-Faire, and more. Private sales of gourmet food, excursions, shopping, and exceptional leisure activities.

DRIVE WITH PEACE OF MIND • • •

3 YEARS OF FREE ASSISTANCE 24/7 To take the stress out of driving, DS goes the extra mile to make your life easier and ensure you are always mobile. Whether you have an accident, break down, lose your keys or put the wrong fuel in the tank, DS Assistance offers free 24/7 assistance in UK and abroad, available via the DS Connect Box button of your vehicle, on MyDS App or by calling 00 800 24 24 07 07.

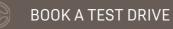


*Calls are free from a landline. For mobiles please refer to your service provider for charges.

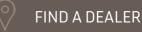
TEL 0800 877 8455 MyDS APP

For more information about prices, please refer to the DS Only You section on MyDS App

CONFIGURE YOUR DS









ENTER A WORLD OF REFINEMENT

DSRENT

TURN EACH TRIP INTO AN **EXCLUSIVE EXPERIENCE** • • •

DS SHORT-TERM RENTAL

Continue the experience by renting a DS and take advantage of your journeys to try a new vehicle from the DS range by booking directly on your smartphone via MyDS App, in the DS network or on DSrent.co.uk.



YOUR TIME IS OUR PRIORITY • • •

HAVE A VALET TAKE CARE OF YOUR VEHICLE

Time is what you have most precious. That's why DS has created the DS Valet experience especially for you.

During regular maintenance checks at one of our service centres or when purchasing a DS, this new service makes a personal car valet available for your daily trips.

DS SERVICE VALET: Pick-up and/or delivery of your DS for regular maintenance check.

DS DELIVERY VALET: Delivery of your new or used DS to the address of your choice and collection of your old vehicle. £195 OTR.



¹Efficient Automatic Transmission with 8 speeds ⁺ Please note: the maximum plated weights must not be exceeded. * The grouped figures shown above show the lowest and highest performing results for this model. Consult your dealer for information on specific examples. The fuel consumption you achieve, and CO₂ produced, in real world conditions will depend upon a number of factors: including the accessories fitted (post registration), variations in weather, driving styles and vehicle load. There is a new test WLTP (Worldwide Harmonised Light Vehicles Test Procedure) used to measure fuel consumption and CO₂ figures. These CO₂ figures, however, are based on the outgoing test cycle NEDCeq (New European Driving Cycle Equivalent), calculated using an EC correlation tool which converts WLTP figures to NEDC. These figures are used to calculate tax for first registration. You should only compare fuel consumption and CO₂ figures with other vehicles tested using the same technical standard.

	DIESEL VERSIONS							
	BlueHDi 13	30 Manual	BlueHDi 130	D Automatic	BlueHDi 180 Automatic			
ENGINE								
Capacity (cc)		99		99	1997			
Cylinders		4		4	4			
Max power CEE (hp/kW/rpm)	130/98	5/3750	131/96	6/3750	180/130/3750			
Max torque CEE (Nm/rpm)	300/	/1750	300/	/1750	400/2000			
Bore & Stroke (mm)	75x	84.8	75x	84.8	85x88			
Fuel system	Direct injection	n turbocharged	Direct injection	n turbocharged	Direct injection turbocharged			
Euro status	6	.2	6	.2	6.2			
TRANSMISSION								
6-speed manual		•						
EAT8 Automatic ¹				•	•			
Stop and Start function		•		•		•		
(All figures driver alone) PERFORMANCE								
Max speed (mph)	1:	21	1	21	134			
0-62mph (secs)	10).8	10	0.7	9	9.4		
Standing 1000m (secs)	32	32.3		2.2	30.4			
FUEL CONSUMPTION (WLTP)*	Vehicle Low	Vehicle High	Vehicle Low	Vehicle High	Vehicle Low	Vehicle High		
Low (L/km) (mpg)	5.9 (48.0)	6.1 (46.1)	5.7 (49.8)	6.3 (44.5)	7.3 (38.5)	7.7 (36.8)		
Medium (L/km) (mpg)	4.9 (57.6)	5.3 (53.5)	4.8 (58.6)	5.5 (51.8)	5.8 (48.3)	6.6 (43.1)		
High (L/km) (mpg)	4.5 (63.0)	4.9 (57.4)	4.4 (63.9)	5.0 (56.5)	5.0 (56.3)	5.8 (48.7)		
Extra High (L/km) (mpg)	5.8 (48.7)	6.4 (44.1)	5.7 (49.9)	6.3 (45.0)	6.1 (46.6)	7.1 (39.8)		
Combined (L/km) (mpg)	5.2 (54.1)	5.7 (49.7)	5.1 (55.3)	5.7 (49.3)	5.9 (48.2)	6.7 (42.4)		
CO, EMISSIONS (NEDC CONVERTED)	Vehicle Low	Vehicle High	Vehicle Low	Vehicle High	Vehicle Low	Vehicle High		
CO ₂ EMISSIONS (g/km)	102	108	100	106	113	124		
WEIGHTS (kg)⁺								
Kerb weight (exc. driver)	14	20	14	28	15	35		
Payload	6	10	622		580			
Max laden weight (Gross vehicle weight)		030	2050		2135			
TOWING (kg)								
Max towing weight braked/unbraked	1500)/745	1430/750		1850/750			
Gross train weight		530	3480		3965			
Max tow hitch download		64		64	80			
BRAKES		Front: 30)4x28 mm ventilated	discs. Rear: 290x12 m	nm discs.			
SUSPENSION		Front: MacPhers	on type front suspen	sion. Rear: Multi-arm	rear suspension.			
STEERING	Front: MacPherson type front suspension. Rear: Multi-arm rear suspension. Variable power assisted steering							
Turning circle between kerbs (m)	10.45							
Number of turns lock to lock	3							
FUEL TANK CAPACITY Litres (gallons)	55 (14.53)							
EXTERIOR DIMENSIONS (MM)								
Length			45	573				
Width	1895							
Height with/without roof rail	1625/1620							
-								
BOOT VOLUMES								
BOOT VOLUMES Seats folded down - up to roof (L)			17	/52				

TECHNICAL SPECIFICATION

	PETROL VERSIONS							
	PureTech 1	130 Manual	PureTech 18	0 Automatic	PureTech 225 Automatic			
ENGINE								
Capacity (cc)	11	99	15	98	15	98		
Cylinders	;	3		4		4		
Max power CEE (hp/kW/rpm)	131/96	6/5500	181/13	3/5500	225/16	5/5500		
Max torque CEE (Nm/rpm)	230/	/1750	250/	/1650	300/	'1900		
Bore & Stroke (mm)	75x	90.5	77x	85.8	77x85.8			
Fuel system		n turbocharged		n turbocharged	Direct injection turbocharged			
Euro status	6	.2	6	.3	6.3			
TRANSMISSION								
6-speed manual		•						
EAT8 Automatic ¹				•	•			
Stop and Start function		•		•	•			
All figures driver alone) PERFORMANCE								
Max speed (mph)		22		37	145			
0-62mph (secs)).2		.9	8.3			
Standing 1000m (secs)	31	1.6	31.6		28.5			
FUEL CONSUMPTION (WLTP)*	Vehicle Low	Vehicle High	Vehicle Low	Vehicle High	Vehicle Low	Vehicle High		
Low (L/km) (mpg)	7.3 (38.5)	7.6 (37.0)	8.9 (31.7)	9.1 (31.0)	9.0 (31.4)	9.7 (29.1)		
Medium (L/km) (mpg)	6.1 (46.3)	6.6 (42.7)	6.5 (43.5)	7.4 (38.2)	6.8 (41.5)	7.5 (37.7)		
High (L/km) (mpg)	5.4 (52.7)	5.8 (48.4)	5.7 (49.6)	6.7 (42.2)	5.9 (47.9)	6.7 (42.2)		
Extra High (L/km) (mpg)	6.4 (44.2)	7.1 (39.5)	6.9 (40.9) 8.4 (33.6)		7.2 (39.2)	8.3 (34.0)		
Combined (L/km) (mpg)	6.1 (46.0)	6.7 (42.2)	6.7 (42.2) 7.8 (36.2)		7.0 (40.4) 7.8 (3)			
CO ₂ EMISSIONS (NEDC CONVERTED)	Vehicle Low	Vehicle High	Vehicle Low	Vehicle High	Vehicle Low	Vehicle High		
CO₂ EMISSIONS (g/km)	120	125	119	126	125	130		
WEIGHTS (kg)*								
Kerb weight (exc. driver)	14	18	14	28	1428			
Payload	5	67	6	22	622			
Max laden weight (Gross vehicle weight)	19	185	20)50	2050			
TOWING (kg)								
Max towing weight braked/unbraked	1315	/695)/750	1550/750				
Gross train weight		800	36	500	3600			
Max tow hitch download	5	59	68					
BRAKES	Front: 304x28 mm ventilated discs. Rear: 290x12 mm discs.							
SUSPENSION	Front: MacPherson type front suspension. Rear: Multi-arm rear suspension.							
STEERING Turning circle between kerbs (m)	Variable power assisted steering							
Number of turns lock to lock	10.45							
FUEL TANK CAPACITY Litres (gallons)	62 (15.84)							
EXTERIOR DIMENSIONS (MM)								
Length	4573							
Width	1895							
Height with/without roof rail	l 1625/1620							
BOOT VOLUMES								
BOOT VOLUMES Seats folded down - up to roof (L)				/52 /628				

Figures quoted reflect a range of configurations (including non-UK market vehicles) and are subject to changes resulting from ongoing product development, range evolutions, testing and evaluations.

30

S 7 CROSSBACK





FI You De FOLLOW US

TECHNICAL SPECIFICATION

DIMENSIONS



DS ~



EXTERIOR DIMENSIONS (mm)	
Length	4,573
Width	1,895
Height with/without roof rail	1,625 / 1,620

FIND A DEALER

FI You the O FOLLOW US

	PLUG-IN	HYBRID
	E-TENS	E 4x4
ENGINE		
Capacity (cc)	159	18
Cylinders	4	
Maximum power CEE (hp/kW/rpm)	200/147	/6000
Maximum torque CEE (Nm/rpm)	300/3	000
Fuel system	Direct injection	turbocharged
Euro status	6.3	3
ELECTRIC MOTOR AND BATTERY		
Maximum power ECE (hp/kW)	110/	80
Maximum torque ECE (Nm)	33	
Charging Time 0 to 100%	1 hour 4	5 mins
(7kW Accelerated charging via Home Charging Unit)	13.2 kWh Li	
Battery Battery warranty	13.2 KWII LI 8 year 160	
Buttery wurrunty	19 Inch Wheels	20 Inch Wheels
Electric Energy Consumption Weighted Combined (Wh/km)	156	166
	150	100
HYBRID POWERTRAIN PERFORMANCE		
Combined maximum power CEE (hp)	300/223	
Maximum torque CEE (Nm)	52	
0-62 mph* (seconds)	5.0	
0-1000m* (seconds)	25.	
Maximum speed* (mph)	145	9
TRANSMISSION		
EAT8 (Efficient Automatic Transmission 8 speed)	•	
FUEL CONSUMPTION (WLTP)	Vehicle Low	Vehicle High
Combined (L/100km)	1.2	1.7
Combined (mpg)	235.4	166.2
Electric mode range combined (miles)	40	34
CO2 EMISSIONS (NEDC CONVERTED) CO2 EMISSIONS (g/km)	33	37
	55	57
WEIGHTS (kg)**		
Kerb Weight (exc. Driver)	182	
Payload Maximum laden weight (Gross	57	
vehicle weight)	240	00
TOWING (kg)		
Maximum towing weight brake/unbraked	1200/	750
Gross train weight	360	
Maximum tow hitch download	55	
Maximum roof bar weight	55	
BRAKING	Front: 304x28 mm ventilated d	liscs. Rear: 290x12 mm discs.
SUSPENSION	Front: MacPherson type front suspens	ion. Rear: Multi-arm rear suspension.
STEERING		
Туре	Variable power as	ssisted steering
Turning circle between kerbs (m)	10.4	e e e e e e e e e e e e e e e e e e e
Number of turns lock to lock	3	
FUEL TANK CAPACITY Litres (gallons)	43 (9	1.5]
BOOT VOLUMES		
Seats folded down - up to roof (L)	1,75	52
Seat up - below parcel shelf (VDA/L)	555/	628

32

~ s Δ





DS CARE FOR CAR AND DRIVER

*The delivery charge includes all miscellaneous charges, including the supply and fitment of registration plates etc.

COMPREHENSIVE WARRANTY

Every new DS car offers the benefit of a three year¹ warranty package, plus a 12 year anti-perforation² warranty and a three year paint warranty.

¹ Two years' unlimited mileage manufacturer's warranty. No-fee customer option of one year's Retailer provided warranty, only on cars sourced from DS AUTOMOBILES. Note: Retailer provided warranty is limited to 60,000 miles for cars and 100,000 miles for light commercial vehicles (excluding motorhomes and other converted vehicles).

² Against all internal to external perforation to bodywork or underbody on condition the car undergoes an inspection by a DS franchised Retailer every two years from its fourth anniversary. In response to a free telephone call in the UK, DS Assistance brings rapid expert roadside assistance to you in an emergency. It comes free of charge for three years, from date of vehicle registration, and operates 24 hours a day in all parts of the UK and Europe. Services include nationwide recovery for both car and passengers, a home call service, replacement vehicle, hotel accommodation and vehicle storage if required. You can also purchase additional DS Assistance via your local DS dealer at any time. DS Assistance applies to incidents covered by the new vehicle warranty, and non-vehicle faults, such as running out fuel or mis-fuelling, instances where keys have been locked inside the vehicle or lost/ stolen, road traffic accidents and punctures / wheel changes.

FIND A DEALER

Tax Band	CO₂ (g/km)	First Year		Annual Tax		First Reg Fee	Delivery Charge*	VAT @ 20% on Delivery	Total OTR Costs	Total OTR Costs	Total OTR Costs	
		VED – Petrol	VED – Diesel	VED – Hybrid	Petrol / Diesel	Hybrid	Fee	cnarge*	on Delivery	Petrol	Diesel	Hybrid
А	0	£0.00	£0.00	£0.00	£0.00	£0.00	£55.00	£583.33	£116.67	£755.00	£755.00	£755.00
В	1 to 50	£10.00	£25.00	£0.00	£25.00	£145.00	£55.00	£583.33	£116.67	£765.00	£780.00	£755.00
С	51 to 75	£25.00	£110.00	£15.00	£110.00	£145.00	£55.00	£583.33	£116.67	£780.00	£865.00	£770.00
D	76 to 90	£110.00	£130.00	£100.00	£130.00	£145.00	£55.00	£583.33	£116.67	£865.00	£885.00	£855.00
E	91 to 100	£130.00	£150.00	£120.00	£150.00	£145.00	£55.00	£583.33	£116.67	£885.00	£905.00	£875.00
F	101 to 110	£150.00	£170.00	£140.00	£170.00	£145.00	£55.00	£583.33	£116.67	£905.00	£925.00	£895.00
G	111 to 130	£170.00	£210.00	£160.00	£210.00	£145.00	£55.00	£583.33	£116.67	£925.00	£965.00	£915.00
Н	131 to 150	£210.00	£530.00	£200.00	£530.00	£145.00	£55.00	£583.33	£116.67	£965.00	£1,285.00	£955.00
I	151 to 170	£530.00	£855.00	£520.00	£855.00	£145.00	£55.00	£583.33	£116.67	£1,285.00	£1,610.00	£1,275.00
J	171 to 190	£855.00	£1,280.00	£845.00	£1,280.00	£145.00	£55.00	£583.33	£116.67	£1,610.00	£2,035.00	£1,600.00
К	191 to 225	£1,280.00	£1,815.00	£1,270.00	£1,815.00	£145.00	£55.00	£583.33	£116.67	£2,035.00	£2,570.00	£2,025.00
L	226 to 255	£1,815.00	£2,135.00	£1,805.00	£2,135.00	£145.00	£55.00	£583.33	£116.67	£2,570.00	£2,890.00	£2,560.00
М	Over 255	£2,135.00	£2,135.00	£2,125.00	£2,135.00	£145.00	£55.00	£583.33	£116.67	£2,890.00	£2,890.00	£2,880.00

DS ASSISTANCE

The On the Road MRRP featured includes the following:

TERMS AND CONDITIONS

Every endeavour has been made to ensure that the information, details and descriptions set out in this literature are correct, at the time of going to print. We reserve the right to modify our vehicles price, specification (including colour), equipment, accessories and characteristics or to discontinue any model, without notice, at any time. To avoid any misunderstandings you are advised to check with your Dealer the specification (including colour), equipment accessories and equipment relating to any vehicle and the exact cost and availability prior to ordering.

JANUARY 2020 DESIGNED AND PRODUCED BY WEAREACUITY.COM



